





































TYPE OF DRAW	HAND	THE FLOP	SPECIFIC OUTS	#OUTS	FLOP TO TURN	TURN TO RIVER	TURN & RIVER
Pocket pair to set				2	4.3% (22-1)	4.3% (22-1)	8.4% (11-1)
One overcard				3	6.4% (14-1)	6.5% (14-1)	12.5% (7-1)
Inside straight draw				4	8.5% (11-1)	8.7% (11-1)	16.5% (5-1)
Two pair to full house				4	8.5% (11-1)	8.7% (11-1)	16.5% (5-1)
One pair to two pair or trips				5	10.6% (8-1)	10.9% (8-1)	20.3% (4-1)
No pair to pair				6	12.8% (13-2)	13% (13-2)	24.1% (3-1)
Two overcards to overpair				6	12.8% (13-2)	13% (13-2)	24.1% (3-1)
Set to full house/four of a kind				7	14.9% (11-2)	15.2% (11-2)	27.8% (5-2)
Open-ended straight draw				8	17% (5-1)	17.4% (5-1)	31.5% (2-1)
Flush draw				9	19.1% (4-1)	19.6% (4-1)	35% (2-1)
Inside straight draw and two overcards				10	21.3% (4-1)	21.7% (4-1)	38.4% (3-2)
Inside straight and flush draw				12	25.5% (3-1)	26.1% (3-1)	45% (5-4)
Open-ended straight and flush draw				15	31.9% (2-1)	32.6% (2-1)	54.1% (5-6)